

# Contents

Report Parameters	1
Economy Overview	2
Unemployment by Demographics	4
Historic & Projected Trends	8
Population Characteristics	12
Industry Characteristics	14
Business Characteristics	20
Workforce Characteristics	22
Educational Pipeline	29
In-Demand Skills	30



# **Report Parameters**

## 1 County

29145 Newton County, MO

### Class of Worker

QCEW Employees, Non-QCEW Employees, and Self-Employed

The information in this report pertains to the chosen geographical area.

# **Economy Overview**

58,232

Population (2020)

Population grew by 94 over the last 5 years but is projected to decrease by 320 over the next 5 years.

22,562

**Total Regional Employment** 

Jobs grew by 2,699 over the last 5 years and are projected to grow by 1,858 over the next 5 years.

\$50.8K

Median Household Income (2019)

Median household income is \$12.0K below the national median household income of \$62.8K.

## **Takeaways**

- As of 2020 the region's population increased by 0.2% since 2015, growing by 94. Population is expected to decrease by 0.6% between 2020 and 2025, losing 320.
- From 2015 to 2020, jobs increased by 13.6% in Newton County, MO from 19,863 to 22,562. This change outpaced the national growth rate of 1.3% by 12.3%. As the number of jobs increased, the labor force participation rate decreased from 61.2% to 58.9% between 2015 and 2020.
- Concerning educational attainment, **13.5% of Newton County, MO residents possess a Bachelor's Degree** (6.5% below the national average), and **9.2% hold an Associate's Degree** (0.6% above the national average).
- The top three industries in 2020 are General Medical and Surgical Hospitals, Education and Hospitals (Local Government), and Restaurants and Other Eating Places.

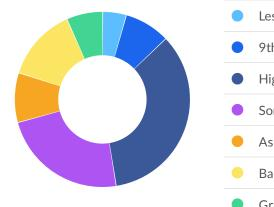
	Population (2020)	Labor Force (2020)	Jobs (2020)	Cost of Living	GRP	Imports	Exports
Region	58,232	27,691	22,562	88.9	\$2.04B	\$3.36B	\$2.87B
State	6,168,743	3,069,787	3,071,490	89.9	\$312.19B	\$326.70B	\$375.83B

### 2020 Labor Force Breakdown



### **Educational Attainment**

Concerning educational attainment, **13.5% of Newton County, MO residents possess a Bachelor's Degree** (6.5% below the national average), and **9.2% hold an Associate's Degree** (0.6% above the national average).

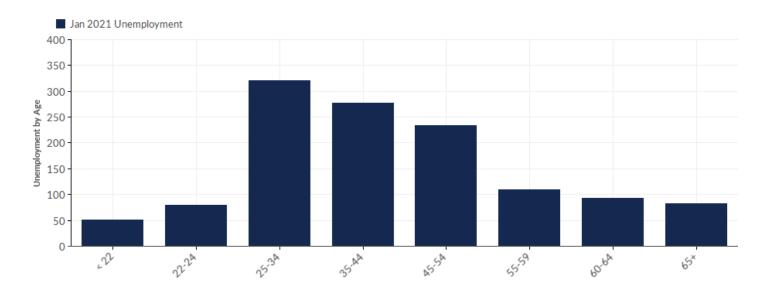


	% of Population	Population
Less Than 9th Grade	4.4%	1,738
9th Grade to 12th Grade	8.4%	3,360
High School Diploma	34.6%	13,820
Some College	23.3%	9,284
Associate's Degree	9.2%	3,653
Bachelor's Degree	13.5%	5,388
Graduate Degree and Higher	6.7%	2,666



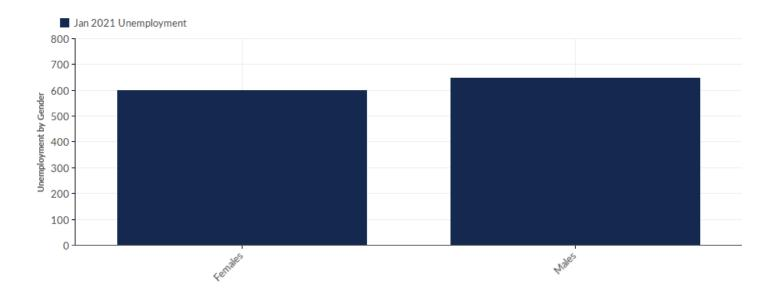
# Unemployment by Demographics

# Unemployment by Age



Age	Une	mployment (Jan 2021)	% of Age Cohort
< 22		51	4.09%
22-24		79	6.33%
25-34		320	25.64%
35-44		278	22.28%
45-54		234	18.75%
55-59		110	8.81%
60-64		93	7.45%
65+		82	6.57%
	Total	1,248	100.00%

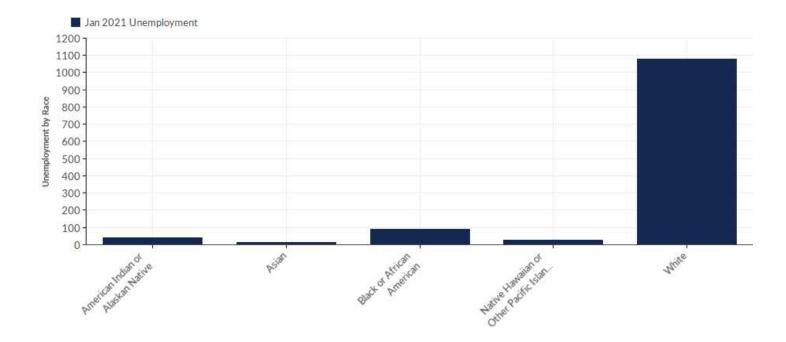
# **Unemployment by Gender**



Gender	Une	mployment (Jan 2021)	% of Age Cohort
Females		600	48.08%
Males		648	51.92%
	Total	1,248	100.00%

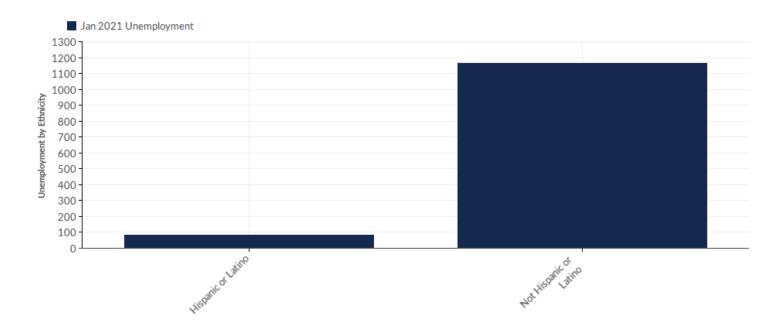
# **...! Emsi** Economy Overview

# **Unemployment by Race**



Race	Unemployment (Jan 2021)	% of Age Cohort
American Indian or Alaskan Native	42	3.37%
Asian	12	0.96%
Black or African American	90	7.21%
Native Hawaiian or Other Pacific Islander	26	2.08%
White	1,079	86.46%
To	tal 1,248	100.00%

# **Unemployment by Ethnicity**



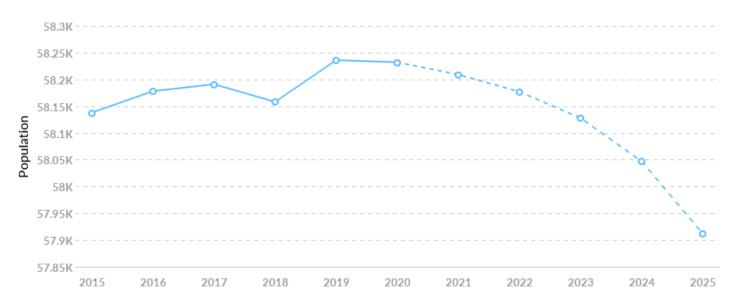
Ethnicity	Un	employment (Jan 2021)	% of Age Cohort
Hispanic or Latino		84	6.73%
Not Hispanic or Latino		1,164	93.27%
	Total	1,248	100.00%



# Historic & Projected Trends

## **Population Trends**

As of 2020 the region's population **increased by 0.2**% since 2015, growing by 94. Population is expected to **decrease by 0.6**% between 2020 and 2025, losing 320.

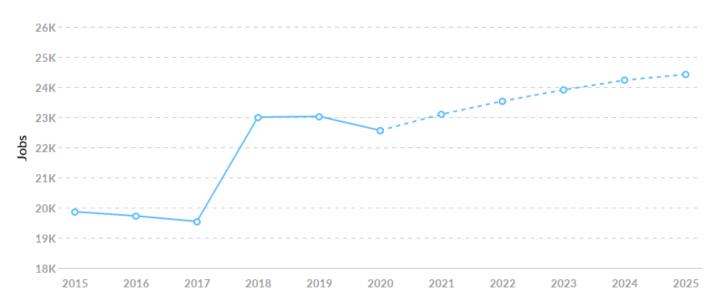


Timeframe	Population
2015	58,138
2016	58,178
2017	58,191
2018	58,158
2019	58,236
2020	58,232
2021	58,209
2022	58,177
2023	58,128
2024	58,047
2025	57,912

# **...! Emsi** Economy Overview

## **Job Trends**

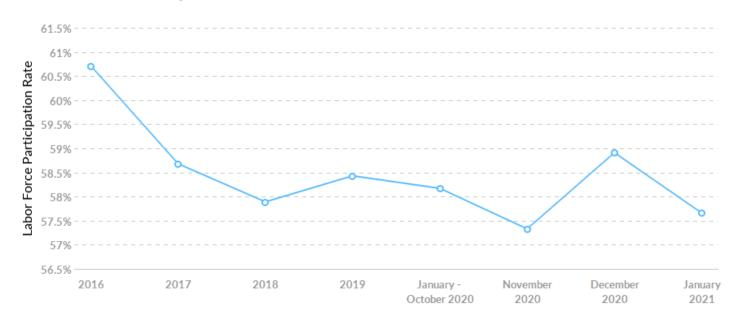
From 2015 to 2020, jobs increased by 13.6% in Newton County, MO from 19,863 to 22,562. This change outpaced the national growth rate of 1.3% by 12.3%.



Timeframe	Jobs
2015	19,863
2016	19,724
2017	19,540
2018	23,002
2019	23,028
2020	22,562
2021	23,096
2022	23,535
2023	23,907
2024	24,230
2025	24,420

# **...! Emsi** Economy Overview

# **Labor Force Participation Rate Trends**



Timeframe	Labor Force Participation Rate
2016	60.71%
2017	58.68%
2018	57.89%
2019	58.43%
January - October 2020	58.17%
November 2020	57.33%
December 2020	58.91%
January 2021	57.66%

# **... Economy** Overview

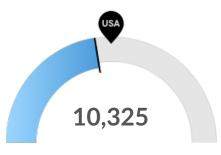
# **Unemployment Rate Trends**

Newton County, MO had a January 2021 unemployment rate of 4.59%, increasing from 4.37% 5 years before.



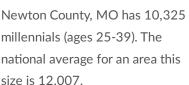
Timeframe	Unemployment Rate
2016	4.37%
2017	3.62%
2018	2.99%
2019	3.26%
January - October 2020	5.78%
November 2020	3.67%
December 2020	5.21%
January 2021	4.59%

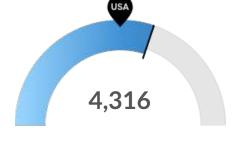
# **Population Characteristics**



#### **Millennials**

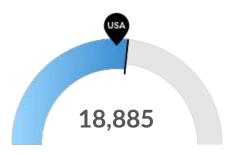
millennials (ages 25-39). The national average for an area this size is 12,007.





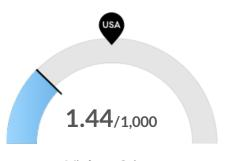
#### **Veterans**

Newton County, MO has 4,316 veterans. The national average for an area this size is 3.234.



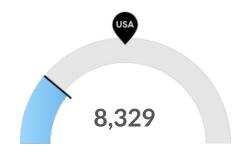
#### **Retiring Soon**

Retirement risk is high in Newton County, MO. The national average for an area this size is 17,122 people 55 or older, while there are 18,885 here.



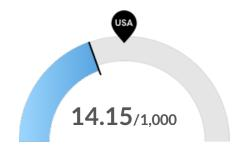
#### **Violent Crime**

Newton County, MO has 1.44 violent crimes per 1,000 people. The national rate is 3.53 per 1,000 people.



#### **Racial Diversity**

Racial diversity is low in Newton County, MO. The national average for an area this size is 23,229 racially diverse people, while there are 8,329 here.



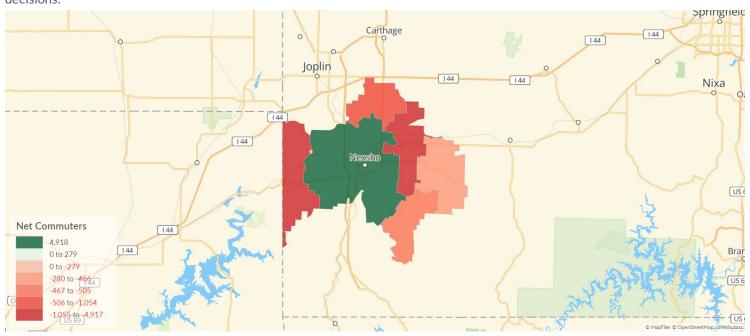
#### **Property Crime**

Newton County, MO has 14.15 property crimes per 1,000 people. The national rate is 19.79 per 1,000 people.



## Place of Work vs Place of Residence

Understanding where talent in Newton County, MO currently works compared to where talent lives can help you optimize site decisions.



VVIIIEI E IAIEIIL VVOIKS				
ZIP	Name	2020 Employment		
64850	Neosho, MO (in Newto	18,601		
64865	Seneca, MO (in Newton	1,567		
64844	Granby, MO (in Newton	1,015		
64840	Diamond, MO (in Newt	812		
64866	Stark City, MO (in Newt	309		

Where Talent Works

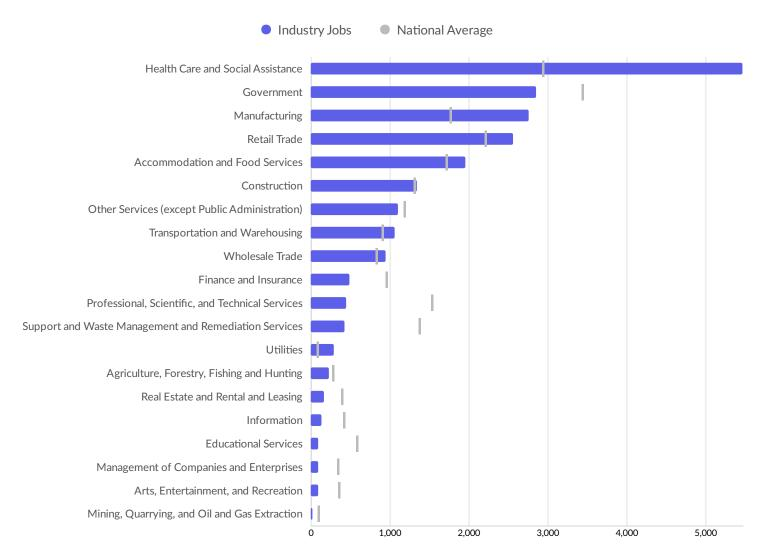
ZIP	Name	2020 Workers
64850	Neosho, MO (in Newto	13,683
64865	Seneca, MO (in Newton	2,633
64844	Granby, MO (in Newton	2,070
64840	Diamond, MO (in Newt	1,318
64866	Stark City, MO (in Newt	615

Where Talent Lives



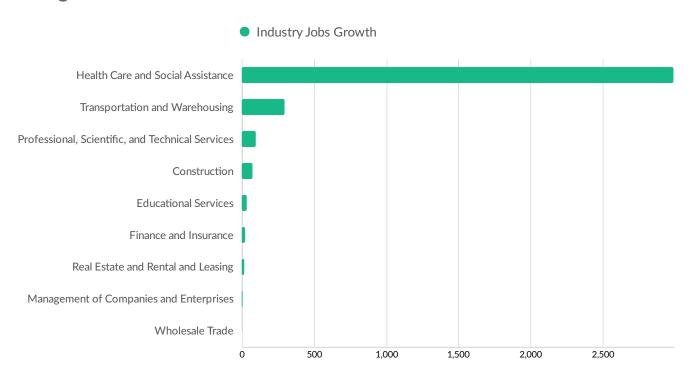
# **Industry Characteristics**

## **Largest Industries**



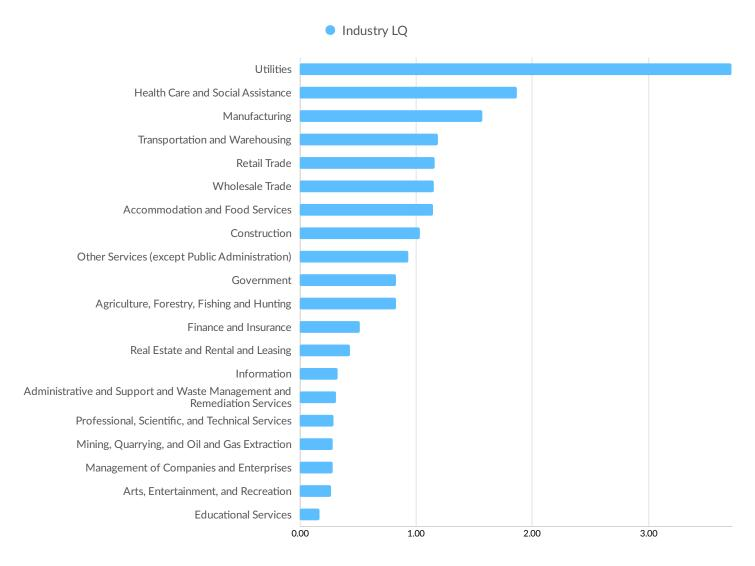


# **Top Growing Industries**





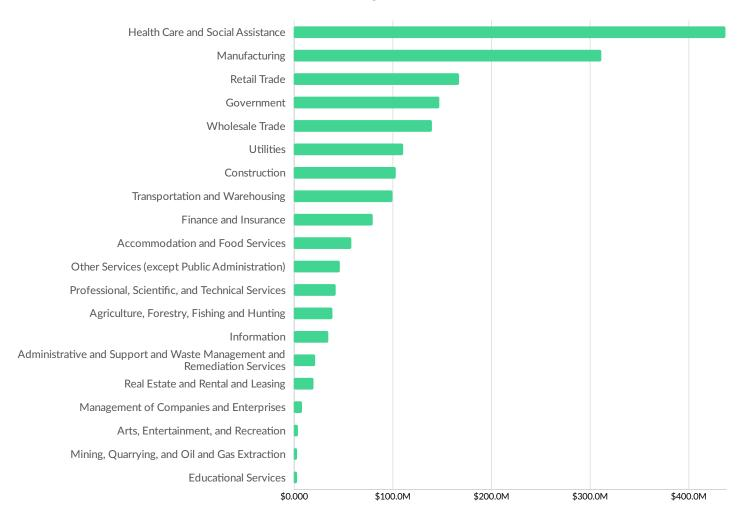
## **Top Industry LQ**





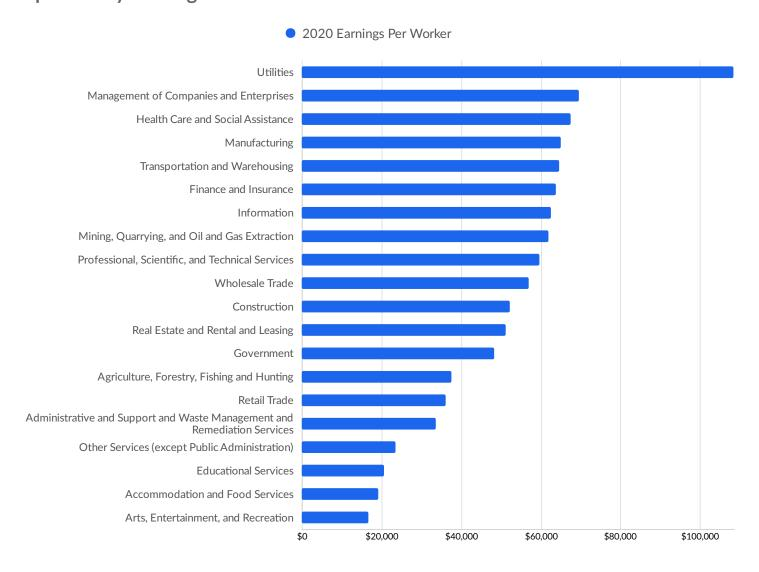
## **Top Industry GRP**





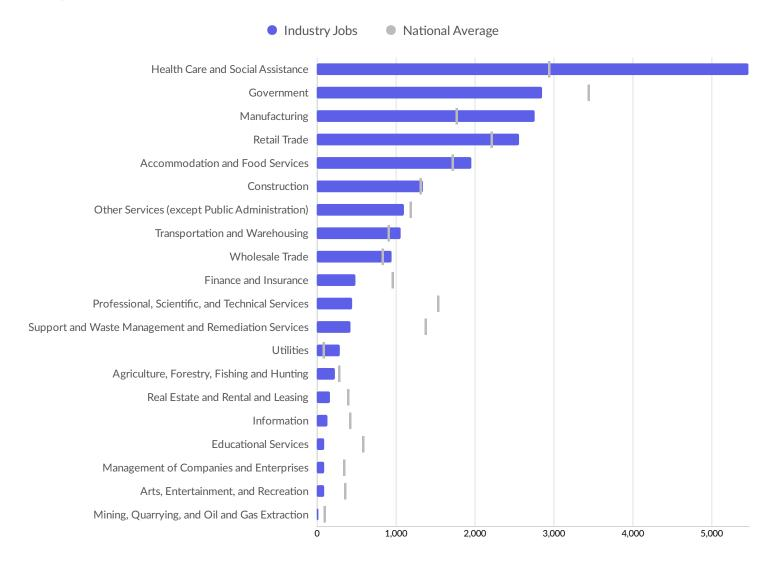


## **Top Industry Earnings**





## **Largest Industries**



# **Business Characteristics**

## 1,999 Companies Employ Your Workers

Online profiles for your workers mention 1,999 companies as employers, with the top 10 appearing below. In the last 12 months, 879 companies in Newton County, MO posted job postings, with the top 10 appearing below.

Top Companies	Profiles	Top Companies Posting	Unique Postings
Crowder College	104	CRST International, Inc.	145
Freeman Health System	91	U.S. Xpress, Inc.	122
Neosho R-5 School District	68	Lowe's Companies, Inc.	115
Wal-Mart, Inc.	68	Hogan Transports Inc	113
Mercy	48	USA Truck, Inc.	106
Indigo Sky LLC	34	ManpowerGroup Global	101
Jack Henry & Associates, Inc.	31	Uber Technologies, Inc.	94
AT&T Inc.	27	Dollar General Corporation	92
La-Z-Boy Incorporated	27	Land O'Lakes, Inc.	90
East Newton School District R6	26	Wal-Mart, Inc.	87

### **Business Size**

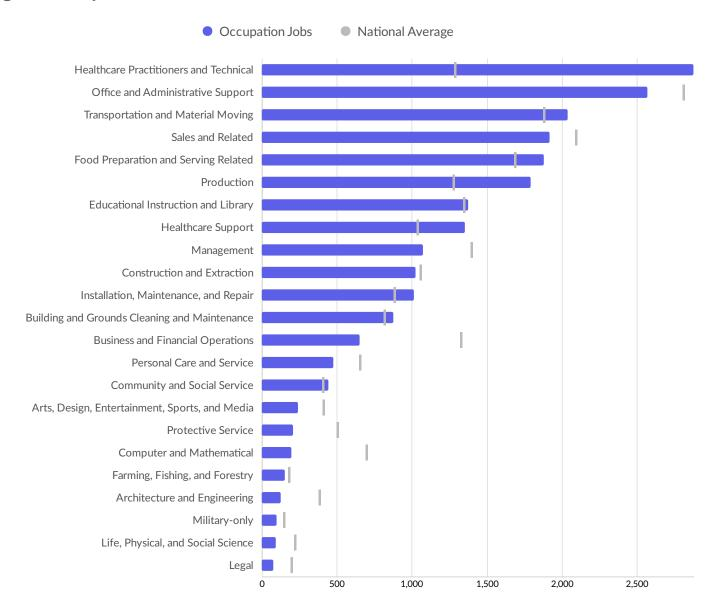


<sup>\*</sup>Business Data by DatabaseUSA.com is third-party data provided by Emsi to its customers as a convenience, and Emsi does not endorse or warrant its accuracy or consistency with other published Emsi data. In most cases, the Business Count will not match total companies with profiles on the summary tab.



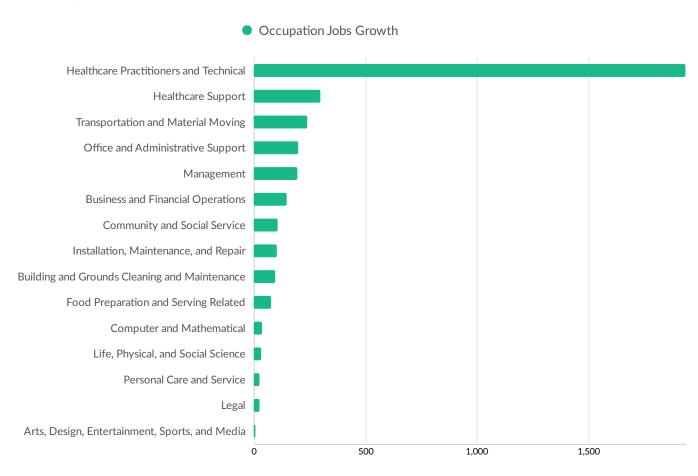
## Workforce Characteristics

## **Largest Occupations**



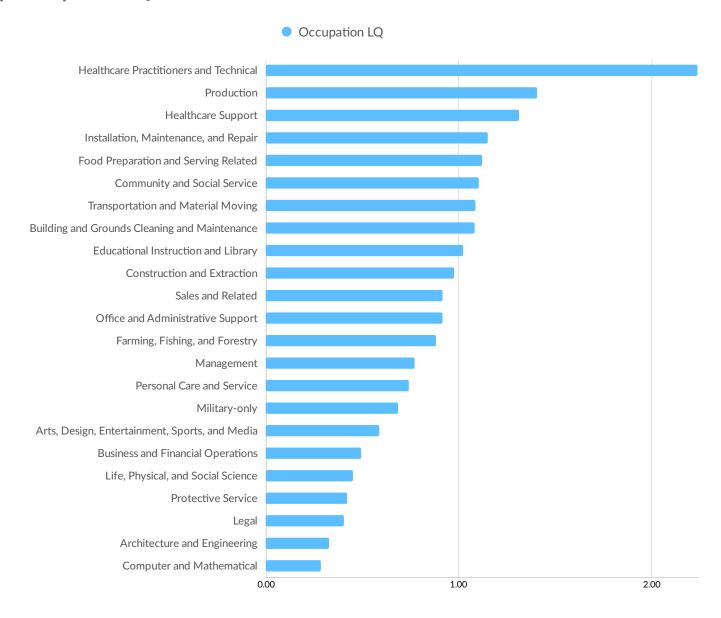


## **Top Growing Occupations**





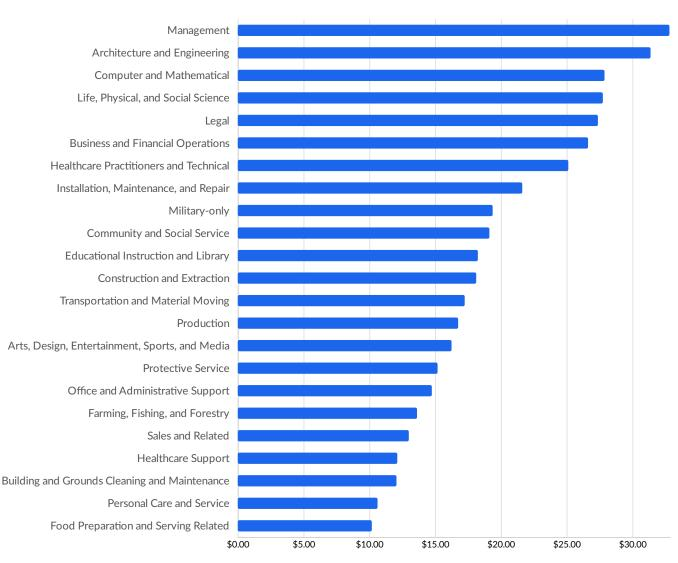
## **Top Occupation LQ**





## **Top Occupation Earnings**

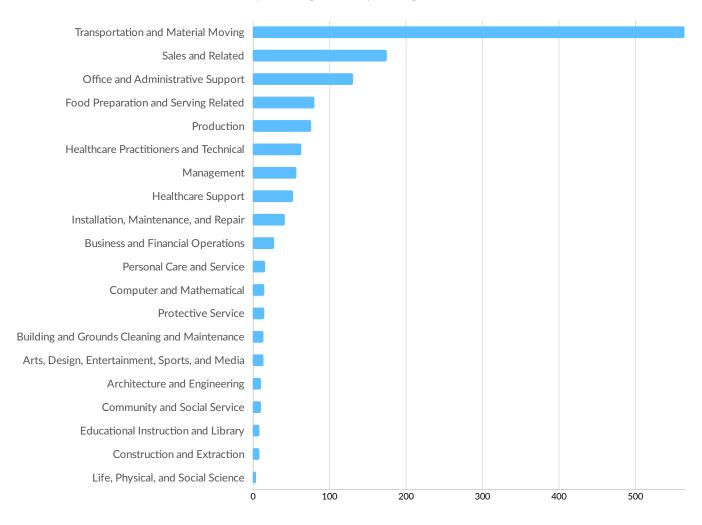
#### 2020 Median Hourly Earnings



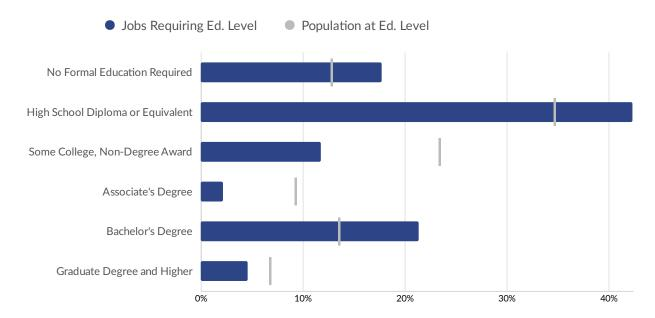


## **Top Posted Occupations**

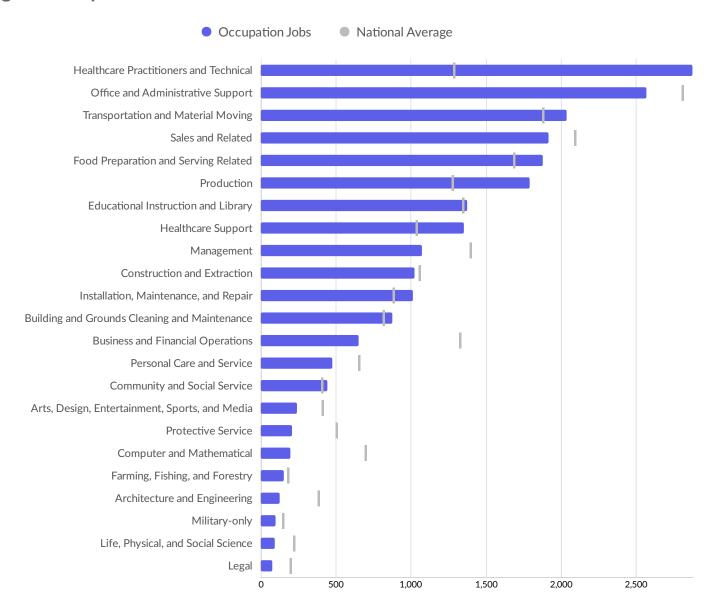




# Underemployment



## **Largest Occupations**





# **Educational Pipeline**

In 2019, there were 1,360 graduates in Newton County, MO. This pipeline has grown by 53% over the last 5 years. The highest share of these graduates come from General Studies, Truck and Bus Driver/Commercial Vehicle Operator and Instructor, and Registered Nursing/Registered Nurse.



# **In-Demand Skills**

