



MOKAN Economic Partnership

# MOKAN

105 North Rangeline PO Box 1706 Joplin, Missouri 64802

# Contents

Report Parameters	1
Economy Overview	2
Unemployment by Demographics	4
Historic & Projected Trends	8
Population Characteristics	. 12
Industry Characteristics	. 14
Business Characteristics	. 19
Workforce Characteristics	. 21
Educational Pipeline	. 28
In-Demand Skills	. 29



# **Report Parameters**

### 1 County

29011 Barton County, MO

#### Class of Worker

QCEW Employees, Non-QCEW Employees, and Self-Employed

The information in this report pertains to the chosen geographical area.



# **Economy Overview**

11,830

Population (2020)

Population grew by 5 over the last 5 years and is projected to grow by 214 over the next 5 years.

3,918

**Total Regional Employment** 

Jobs decreased by 78 over the last 5 years but are projected to grow by 333 over the next 5 years.

\$44.1K

Median Household Income (2019)

Median household income is **\$18.7K below** the national median household income of \$62.8K.

#### **Takeaways**

- As of 2020 the region's population increased by 0.0% since 2015, growing by 5. Population is expected to increase by 1.8% between 2020 and 2025, adding 214.
- From 2015 to 2020, jobs declined by 2.0% in Barton County, MO from 3,997 to 3,918. This change fell short of the national growth rate of 1.3% by 3.3%. As the number of jobs declined, the labor force participation rate decreased from 56.6% to 54.2% between 2015 and 2020.
- Concerning educational attainment, 13.6% of Barton County, MO residents possess a Bachelor's Degree (6.4% below the national average), and 5.1% hold an Associate's Degree (3.5% below the national average).
- The top three industries in 2020 are Restaurants and Other Eating Places, Education and Hospitals (Local Government), and Local Government, Excluding Education and Hospitals.

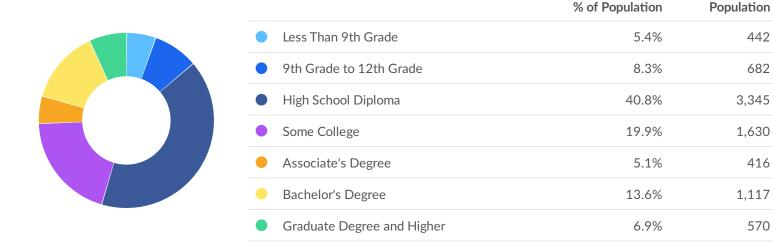
	Population (2020)	Labor Force (2020)	Jobs (2020)	Cost of Living	GRP	Imports	Exports
Region	11,830	5,223	3,918	88.5	\$263.76M	\$616.30M	\$377.78M
State	6,168,743	3,069,787	3,071,490	89.9	\$312.19B	\$326.70B	\$375.83B

#### 2020 Labor Force Breakdown



#### **Educational Attainment**

Concerning educational attainment, 13.6% of Barton County, MO residents possess a Bachelor's Degree (6.4% below the national average), and 5.1% hold an Associate's Degree (3.5% below the national average).



442

682

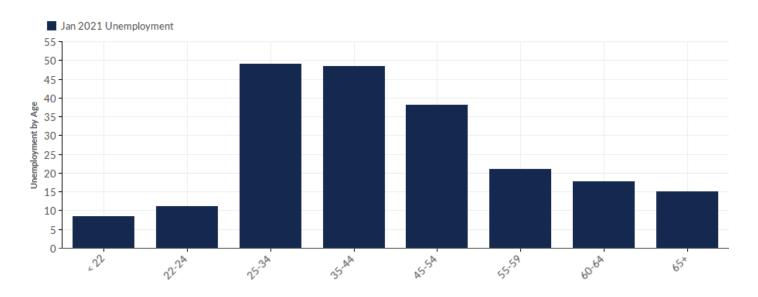
416

570



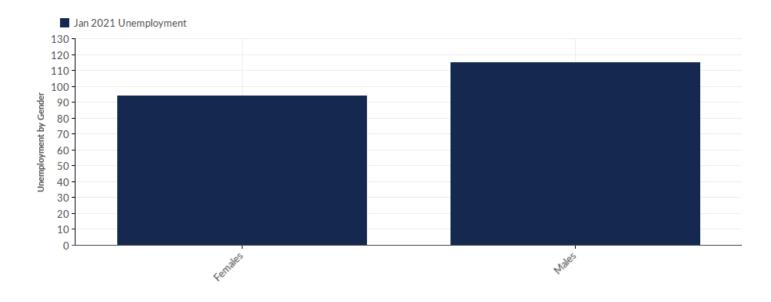
# Unemployment by Demographics

# Unemployment by Age



Age	Unem (.	ployment Jan 2021)	% of Age Cohort
< 22		8	3.83%
22-24		11	5.26%
25-34		49	23.44%
35-44		48	22.97%
45-54		38	18.18%
55-59		21	10.05%
60-64		18	8.61%
65+		15	7.18%
	Total	209	100.00%

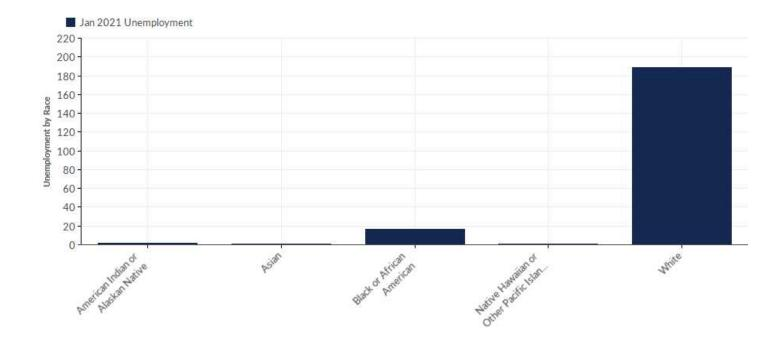
# **Unemployment by Gender**



Gender	Unemployment (Jan 2021)	% of Age Cohort
Females	94	44.98%
Males	115	55.02%
	Total 209	100.00%

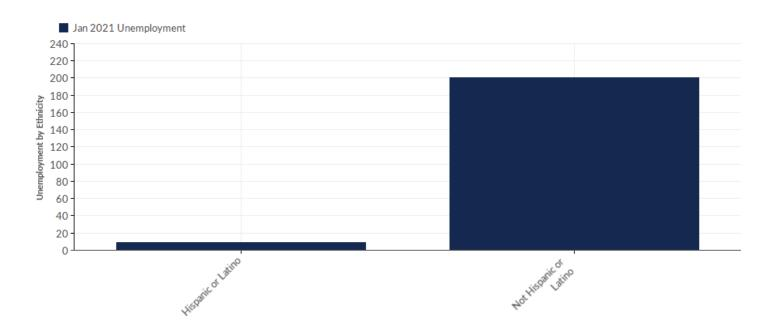
# **...! Emsi** Economy Overview

# **Unemployment by Race**



Race	Unemployment (Jan 2021)	% of Age Cohort
American Indian or Alaskan Native	2	0.96%
Asian	1	0.48%
Black or African American	17	8.13%
Native Hawaiian or Other Pacific Islander	1	0.48%
White	188	89.95%
Tota	al 209	100.00%

# **Unemployment by Ethnicity**



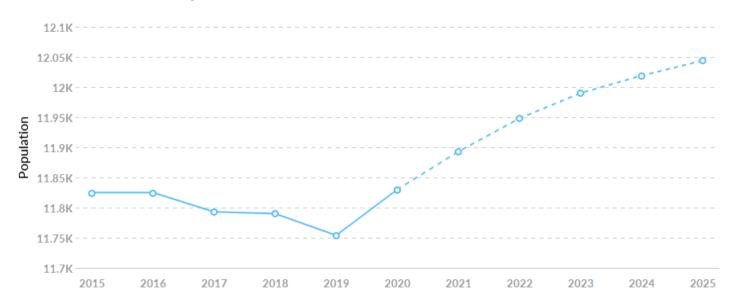
Ethnicity	Unemp (Ja	loyment in 2021)	% of Age Cohort
Hispanic or Latino		9	4.31%
Not Hispanic or Latino		200	95.69%
	Total	209	100.00%

# **...! Emsi** Economy Overview

# Historic & Projected Trends

### **Population Trends**

As of 2020 the region's population increased by 0.0% since 2015, growing by 5. Population is expected to increase by 1.8% between 2020 and 2025, adding 214.

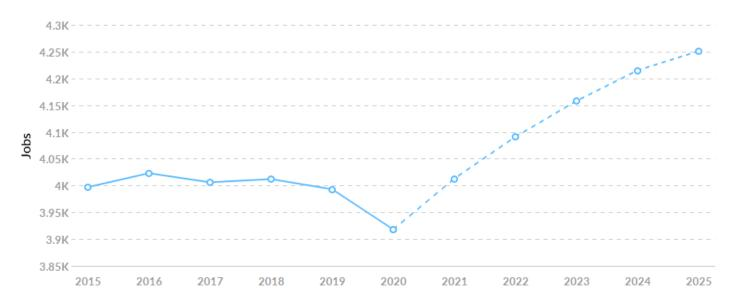


Timeframe	Population
2015	11,825
2016	11,825
2017	11,793
2018	11,790
2019	11,754
2020	11,830
2021	11,893
2022	11,948
2023	11,990
2024	12,019
2025	12,044

# . I Emsi Economy Overview

#### **Job Trends**

From 2015 to 2020, jobs declined by 2.0% in Barton County, MO from 3,997 to 3,918. This change fell short of the national growth rate of 1.3% by 3.3%.



Timeframe	Jobs
2015	3,997
2016	4,023
2017	4,006
2018	4,012
2019	3,993
2020	3,918
2021	4,013
2022	4,091
2023	4,158
2024	4,215
2025	4,251

# .II Emsi Economy Overview

# **Labor Force Participation Rate Trends**



Timeframe	Labor Force Participation Rate
2016	56.05%
2017	54.73%
2018	54.20%
2019	54.50%
January - October 2020	54.53%
November 2020	53.84%
December 2020	54.24%
January 2021	54.59%



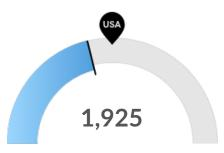
# **Unemployment Rate Trends**

Barton County, MO had a January 2021 unemployment rate of 3.95%, decreasing from 5.23% 5 years before.



Timeframe	Unemployment Rate
2016	5.23%
2017	4.13%
2018	3.04%
2019	3.39%
January - October 2020	4.95%
November 2020	3.16%
December 2020	4.94%
January 2021	3.95%

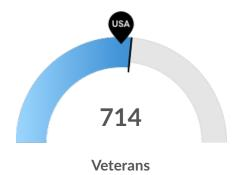
# **Population Characteristics**



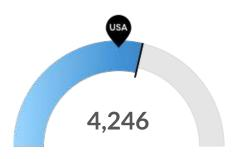
#### **Millennials**

millennials (ages 25-39). The national average for an area this size is 2,423.



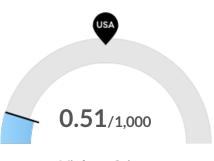


Barton County, MO has 714 veterans. The national average for an area this size is 653.



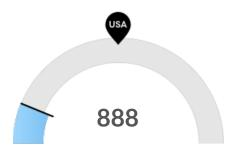
#### **Retiring Soon**

Retirement risk is high in Barton County, MO. The national average for an area this size is 3,456 people 55 or older, while there are 4,246 here.



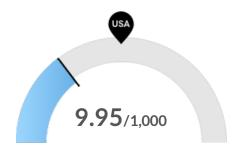
#### **Violent Crime**

Barton County, MO has 0.51 violent crimes per 1,000 people. The national rate is 3.53 per 1,000 people.



#### **Racial Diversity**

Racial diversity is low in Barton County, MO. The national average for an area this size is 4,688 racially diverse people, while there are 888 here.

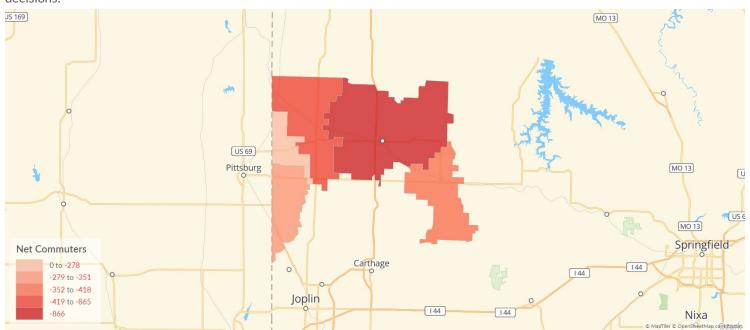


#### **Property Crime**

Barton County, MO has 9.95 property crimes per 1,000 people. The national rate is 19.79 per 1,000 people.

#### Place of Work vs Place of Residence

Understanding where talent in Barton County, MO currently works compared to where talent lives can help you optimize site decisions.



Where Talent Works				
ZIP	Name	2020 Employment		
64759	Lamar, MO (in Barton co	2,902		
64762	Liberal, MO (in Barton c	503		
64748	Golden City, MO (in Bar	370		
64832	Asbury, MO (in Barton c	81		
64769	Mindenmines, MO (in B	63		

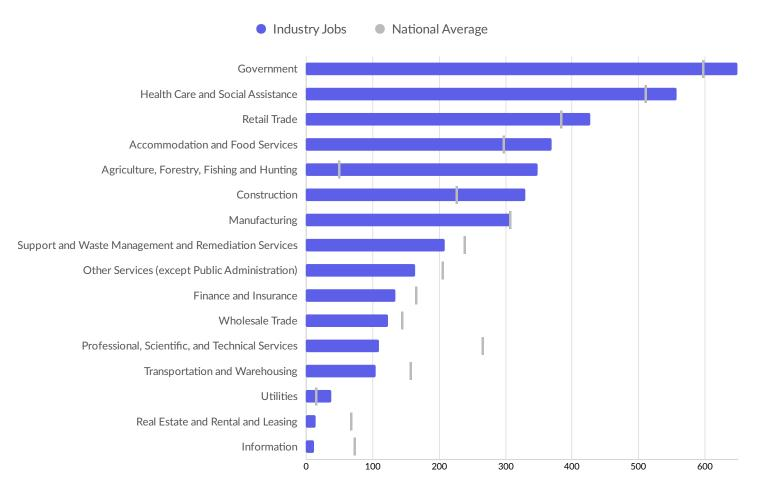
ZIP	Name	2020 Workers
64759	Lamar, MO (in Barton co	3,768
64762	Liberal, MO (in Barton c	922
64748	Golden City, MO (in Bar	722
64832	Asbury, MO (in Barton c	360
64769	Mindenmines, MO (in B	227

**Where Talent Lives** 



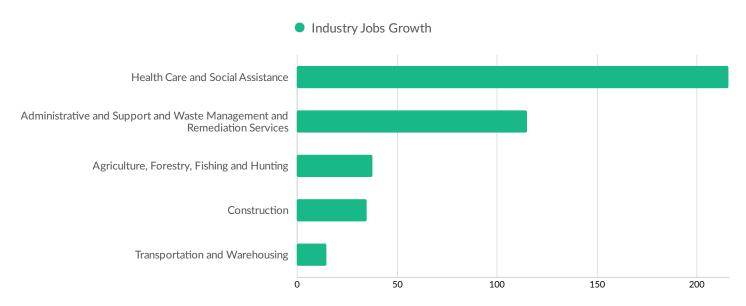
# **Industry Characteristics**

### **Largest Industries**

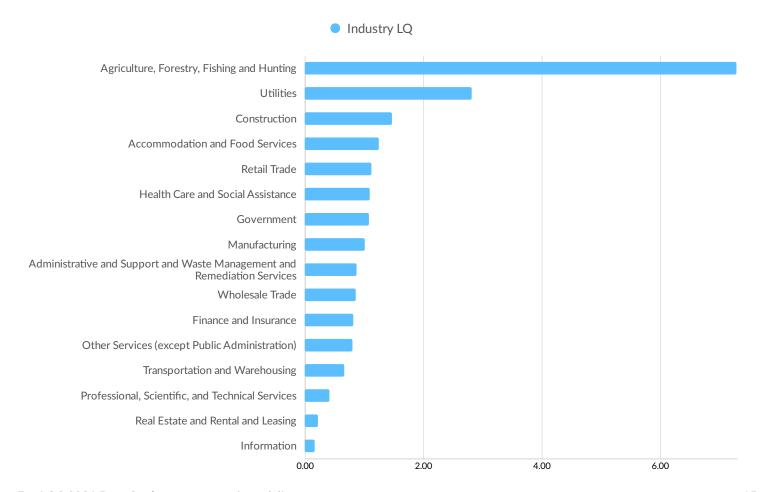


# .II Emsi Economy Overview

### **Top Growing Industries**



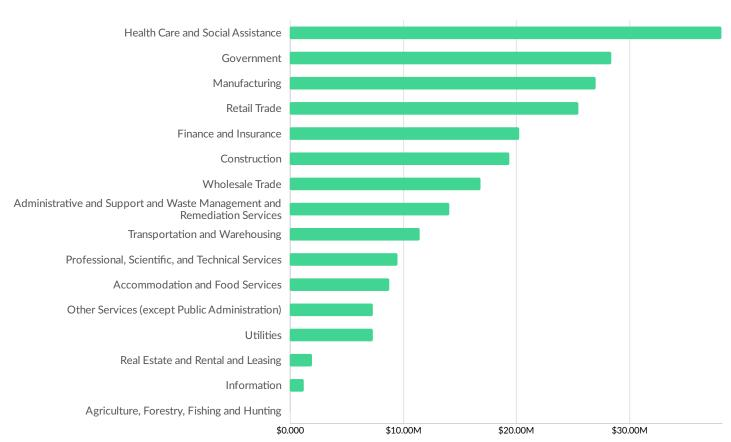
### Top Industry LQ





### **Top Industry GRP**

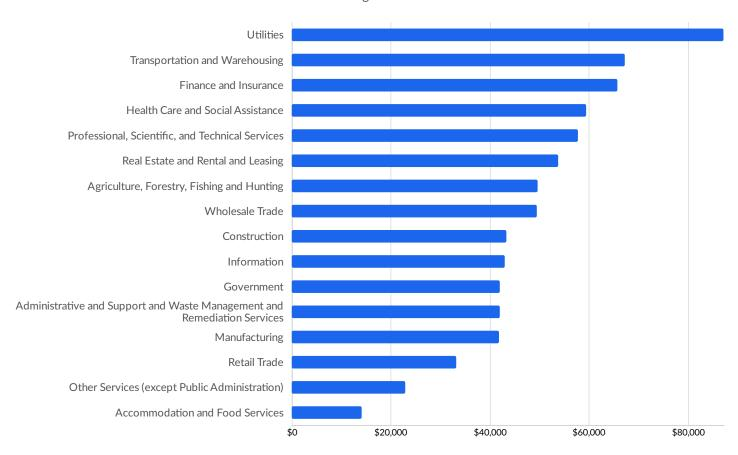






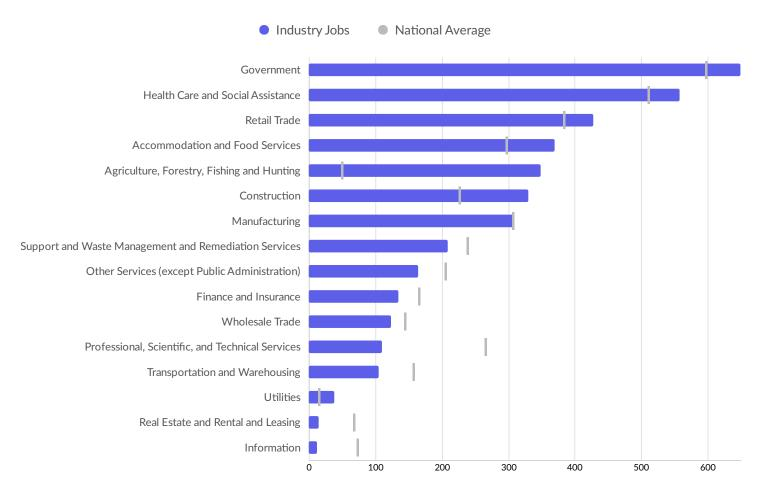
# **Top Industry Earnings**







# **Largest Industries**



# **Business Characteristics**

### **625 Companies Employ Your Workers**

Online profiles for your workers mention 625 companies as employers, with the top 10 appearing below. In the last 12 months, 366 companies in Barton County, MO posted job postings, with the top 10 appearing below.

Top Companies	Profiles	Top Companies Posting	Unique Postings
Barton County Memorial Hospital	25	Army National Guard	206
Finley Engineering Company, Inc.	23	Coxhealth	135
Thorco Inc	9	Wal-Mart, Inc.	83
Wal-Mart, Inc.	9	CRST International, Inc.	60
Barton County Electric Coopera	8	U.S. Xpress, Inc.	59
Leggett & Platt, Incorporated	8	Hogan Transports Inc	56
Mercy	8	M. A. Mortenson Company	43
Via Christi Health, Inc.	8	Uber Technologies, Inc.	41
Barton Mutual Insurance Compa	7	Dollar General Corporation	36
Freeman Health System	7	Paschall Truck Lines, Inc.	34

#### **Business Size**

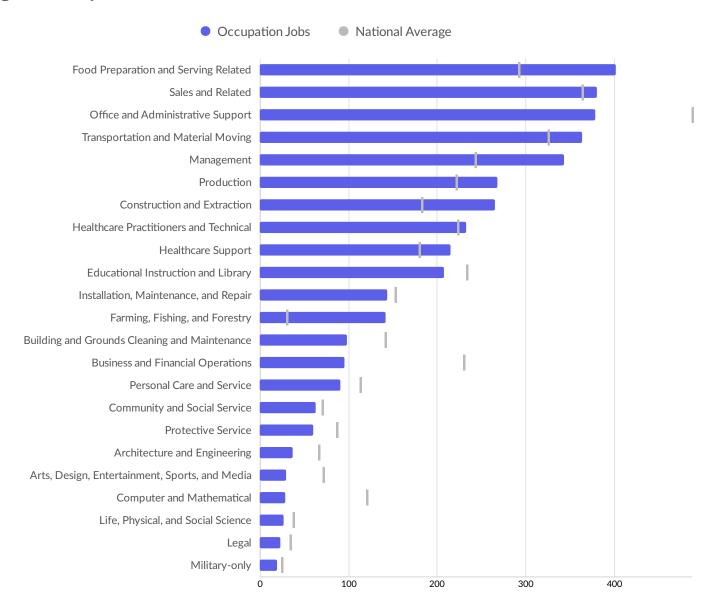


<sup>\*</sup>Business Data by DatabaseUSA.com is third-party data provided by Emsi to its customers as a convenience, and Emsi does not endorse or warrant its accuracy or consistency with other published Emsi data. In most cases, the Business Count will not match total companies with profiles on the summary tab.



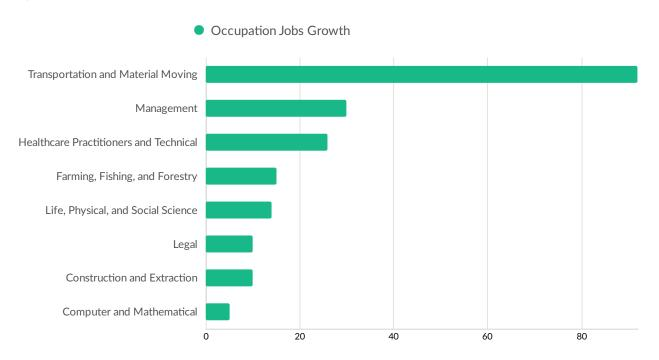
### **Workforce Characteristics**

#### **Largest Occupations**



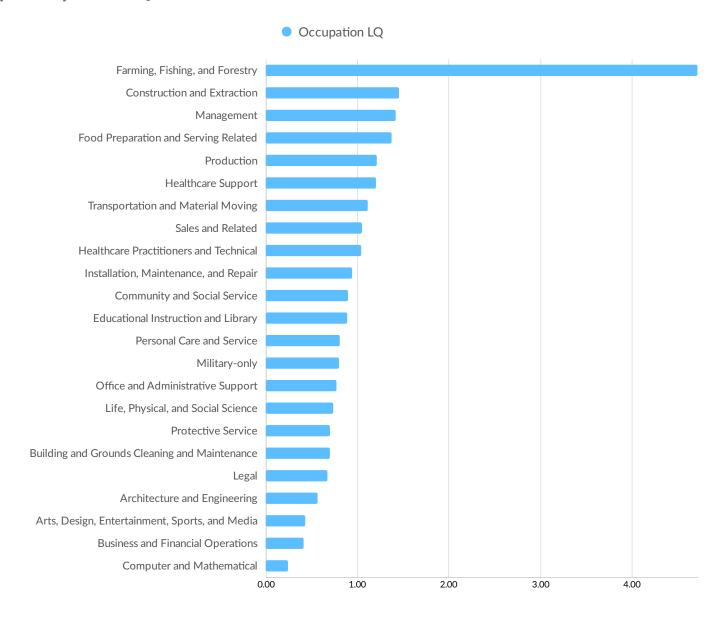


# **Top Growing Occupations**





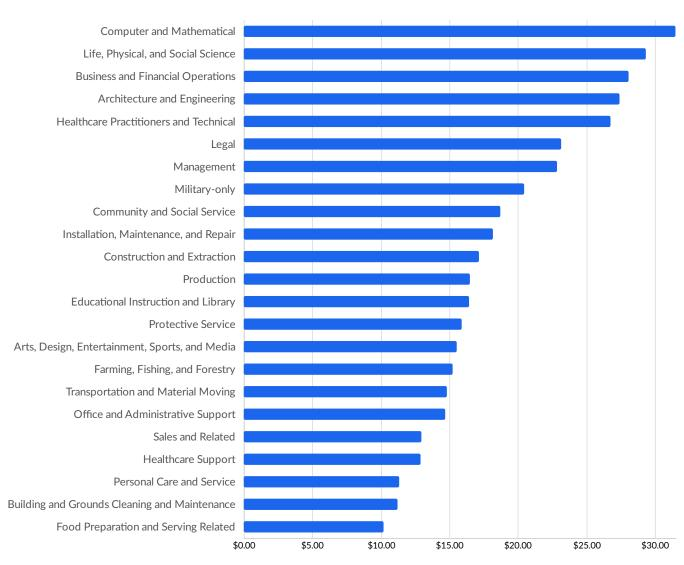
#### **Top Occupation LQ**





#### **Top Occupation Earnings**

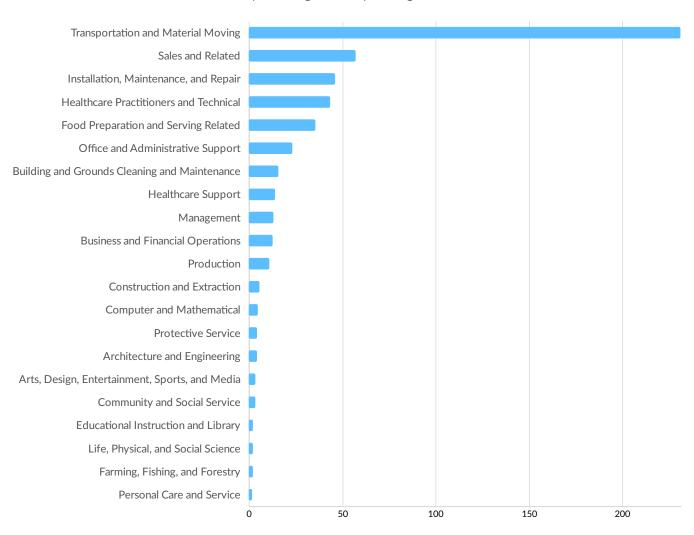
#### 2020 Median Hourly Earnings



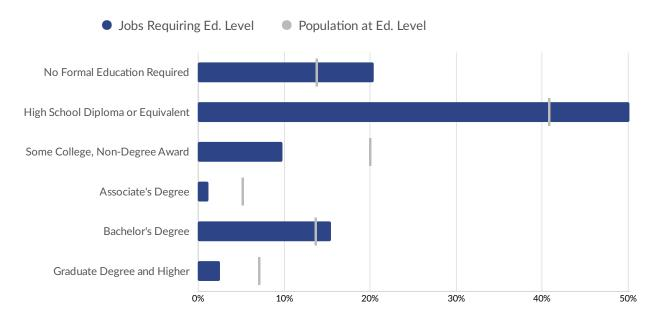


# **Top Posted Occupations**

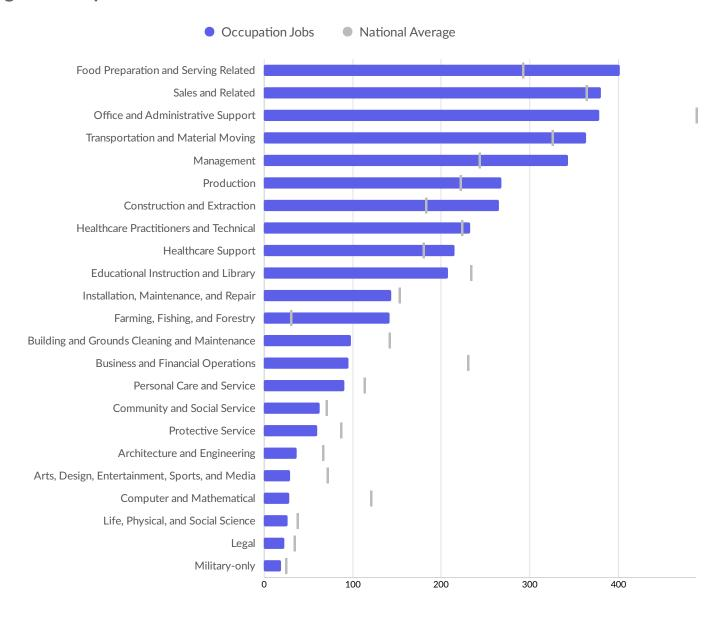
#### Unique Average Monthly Postings



# Underemployment



### **Largest Occupations**





# **Educational Pipeline**

Over the last 5 years, no schools in Barton County, MO produced graduates.

# **In-Demand Skills**

